

### Model 700 Dual Check Valve

# SPECIFICATION SUBMITTAL SHEET



#### FEATURES

Sizes: 01/4" 03/8" 01/2" 03/4" 01" 01-1/4"

Max. pressure:	175 PSI	
Max. temp:	180°F	
Connections:	Threaded	ANSI B 1.20.1
	Copper sweat	ANSI B 16.22
	Meter thread	ANSI B 1.20.7

#### **OPTIONS**

(Suffixes can be combined)

- with female NP	T connection (standard)
------------------	-------------------------

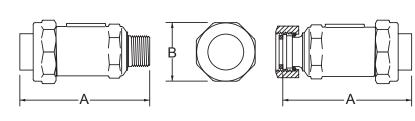
- C with female copper sweat connection
- □ FMTC with female meter thread connection
- M with male NPT connection
- □ MMTC with male meter thread connection
- □ CH chrome finish (1/4", 3/8", & 1/2" sizes)

#### ACCESSORIES

- □ Repair kit (RK14-700 and RK34-700)
- □ Thermal expansion tank (Model WXTP)

#### DIMENSIONS & WEIGHTS (do not include pkg.)

MOE	DEL	DIMENSIONS			WEIGHT		
SIZ	Έ	А		В			
in.	mm	in.	mm	in.	mm	lbs.	kg
1/4	6	3 3/16	81	1 3/4	45	1	0.5
3/8	9	3 3/16	81	1 3/4	45	1	0.5
1/2	15	3 3/16	81	1 3/4	45	1	0.5
3/4	20	4 1/2	114	2	51	2	0.9
1	25	4 1/2	114	2	51	2	0.9
1 1/4	32	4 3/4	121	2	51	2	0.9



#### DOCUMENT #: REVISION: BF-700 6/12

Page 1 of 4

WILKINS a Zurn company, 1747 Commerce Way, Paso Robles, CA 93446 Phone:805-238-7100 Fax:805-238-5766 In Canada: ZURN INDUSTRIES LIMITED, 3544 Nashua Dr., Mississauga, Ontario L4V 1L2 Phone:905-405-8272 Fax:905-405-1292 Product Support Help Line: 877-BACKFLOW (877-222-5356) • Website: http://www.zurn.com

#### APPLICATION

Designed for installation on potable water lines to protect against both backsiphonage and backpressure of polluted water into the potable water supply. The Model 700 shall provide protection where a potential health hazard does not exist.

#### STANDARDS COMPLIANCE

- ASSE® Listed 1024
- CSA® Certified

#### MATERIALS

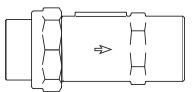
Main valve body	Cast Bronze ASTM B 584
Elastomers	Buna Nitrile (FDA approved)
Polymers	Noryl ®, NSF Listed (1/4"-1/2")
-	Delrin ®, NSF Listed (3/4"-1")
Springs	Stainless Steel, 300 Series

## Model 700 • Connections Legend

- U = Indicates location of "union" connection
- FNPT = Female National Pipe Tapered Thread
- MNPT = Male National Pipe Tapered Thread
- FC = Female Copper Sweat
- FMTC = Female Meter Thread Connection (National Hose Straight Thread)
- MMTC = Male Meter Thread Connection (National Hose Straight Thread)

### Configurations

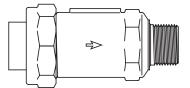
ALL CONFIGURATIONS ARE REVERSIBLE



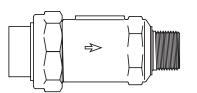
FEMALE UNION INLET X FEMALE OUTLET				
INLET (UNION)	OUTLET	PART NUMBER		
3/4" FNPT	3/4" FNPT	34UFX34F-700		
3/4" FMTC	3/4" FNPT	34UFMX34F-700		
1" FNPT	1" FNPT	1UFX1F-700		
1" FNPT	3/4" FNPT	1UFX34F-700		
1" FMTC	1" FNPT	1UFMX1F-700		
1" FMTC	3/4" FNPT	1UFMX34F-700		

### Meter Thread Connections

When ordering a Model 700 with meter thread connections, order the connection one size larger than the water meter. For example, if your water meter is 1/2" or 5/8" your connection size would be a 3/4" meter thread. If the water meter is 5/8" x 3/4" or 3/4", your connection size would be 1" meter thread.



FEMALE UNION INLET X MALE OUTLET			
INLET (UNION)	OUTLET	PART NUMBER	
3/4" FNPT	3/4" MNPT	34UFX34M-700	
3/4" FNPT	3/4" MMTC	34UFX34MM-700	
3/4" FMTC	3/4" MNPT	34UFMX34M-700	
3/4" FMTC	3/4" MMTC	34UFMX34MM-700	
3/4" FNPT	1" MMTC	34UFX1MM-700	
3/4" FMTC	1" MNPT	34UFMX1M-700	
1" FNPT	1" MNPT	1UFX1M-700	
1" FNPT	1" MMTC	1UFX1MM-700	
1" FMTC	1" MNPT	1UFMX1M-700	
1" FMTC	1" MMTC	1UFMX1MM-700	
1" FNPT	3/4" MNPT	1UFX34M-700	
1" FNPT	3/4" MMTC	1UFX34MM-700	
1" FMTC	3/4" MNPT	1UFMX34M-700	
1" FMTC	3/4" MMTC	1UFMX34MM-700	



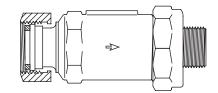
FEMALE UNION "COPPER SWEAT" INLET X MALE

OUTLET

3/4" MNPT

1" MNPT

1" MNPT



FEMALE "METER" UNION INLET X MALE UNION			
INLET (UNION) OUTLET (UNION) PART NUMBER			
1" FMTC	1" MNPT	1UFMX1UM-700	
1-1/4" FMTC	1" FNPT	114UFMX1UF-700	

WILKINS a Zurn company, 1747 Commerce Way, Paso Robles, CA 93446 Phone:805-238-7100 Fax:805-238-5766 IN CANADA: ZURN INDUSTRIES LIMITED, 3544 Nashua Dr., Mississauga, Ontario L4V 1L2 Phone:905-405-8272 Fax:905-405-1292 Product Support Help Line: 877-BACKFLOW (877-222-5356) • Website: http://www.zurn.com

PART NUMBER

34UFCX34M-700

34UFCX1M-700

1UFCX1M-700

**INLET (UNION)** 

3/4" FC

3/4" FC

1" FC

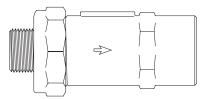
### Model 700 • How to Order

The Model 700 is available in a variety of inlet and outlet sizes, thread types and connection types. Simply determine the inlet and outlet connection as well as the location of the union, then, select from the available configurations. The inlet connection will always be specified first in the model number. A union inlet connection with integral body outlet connection is standard. For connections other than shown below, such as BSP threads, contact your local WILKINS representative or factory.

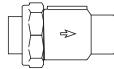
Example: A dual check valve is to be located on the outlet side of a 3/4" water meter with male inlet and outlet connections (see "Meter Thread Connections" on previous page). The union will be located on the inlet side of the valve. The outlet requires a 1" female NPT connection.

Inlet	<u>Outlet</u>	Model No.
1UFM	1F	1UFMX1F-700

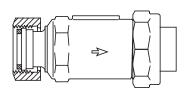
### **Configurations (cont.)**



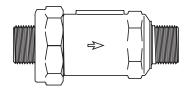
MALE UNION INLET X FEMALE OUTLET				
INLET (UNION) OUTLET PART NUMBER				
1" MNPT 1" FNPT 1UMX1F-700				



FEMALE UNION INLET X FEMALE OUTLET				
INLET (UNION)	OUTLET	PART NUMBER		
1/4" FNPT	1/4" FNPT	14UFX14F-700		
3/8" FNPT	3/8" FNPT	38UFX38F-700		
1/2" FNPT	1/2" FNPT	12UFX12F-700		
1/2" FC	1/2" FC	12UFCX12FC-700		

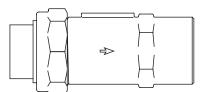


FEMALE "METER UNION INLET X FEMALE UNION			
INLET (UNION)	OUTLET (UNION)	PART NUMBER	
1" FMTC	3/4" FNPT	1UFMX34UF-700	
1" FMTC	1" FNPT	1UFMX1UF-700	
1" FMTC	1" FMTC	1UFMX1UFM-700	
1 1/4" FMTC	1" FNPT	114UFMX1UF-700	

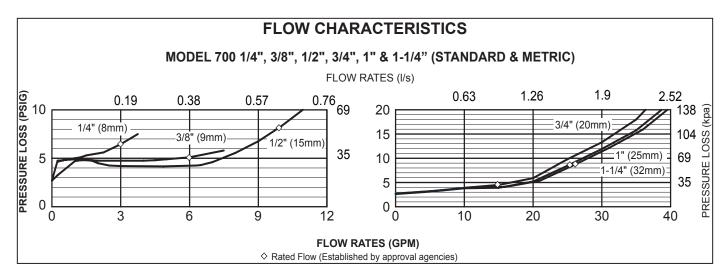


MALE UNION INLET X MALE OUTLET			
INLET (UNION) OUTLET PART NUMBER			
1" MNPT	1" MNPT	1UMX1M-700	

WILKINS a Zurn company, 1747 Commerce Way, Paso Robles, CA 93446 Phone:805-238-7100 Fax:805-238-5766 IN CANADA: ZURN INDUSTRIES LIMITED, 3544 Nashua Dr., Mississauga, Ontario L4V 1L2 Phone:905-405-8272 Fax:905-405-1292 Product Support Help Line: 877-BACKFLOW (877-222-5356) • Website: http://www.zurn.com



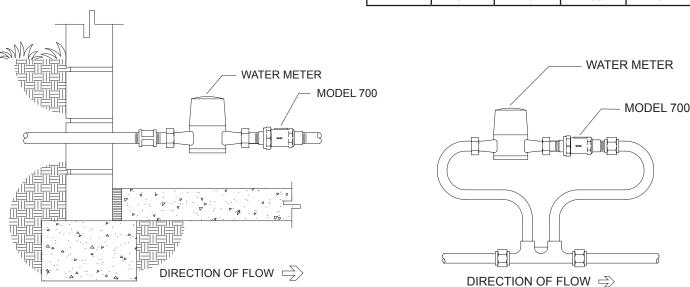
FEMALE UNION "COPPER SWEAT" INLET X FEMALE					
INLET (UNION)	OUTLET	OUTLET PART NUMBER			
3/4" FC	3/4" FNPT	34UFCX34F-700			
3/4" FC	1" FNPT	34UFCX1F-700			
1" FC	1" FNPT	1UFCX1F-700			
1" FC	3/4" FNPT	1UFCX34F-700			



#### TYPICAL INSTALLATION

Local codes shall govern installation requirements. Unless otherwise specified, the installation shall be in accordance with the manufacturer's instructions and the latest edition of the Uniform Plumbing Code. The installation shall be made so that no part of the unit can be submerged.

Capacity thru Schedule 40 Pipe					
Pipe size	5 ft/sec	7.5 ft/sec	10 ft/sec	15 ft/sec	
1/8"	1	1	2	3	
1/4"	2	2	3	5	
3/8"	3	4	6	9	
1/2"	5	7	9	14	
3/4"	8	12	17	25	
1"	13	20	27	40	
1 1/4"	23	35	47	70	
1 1/2"	32	48	63	95	
2"	52	78	105	167	



INDOOR INSTALLATION

METER SETTER INSTALLATION

#### SPECIFICATIONS

The Dual Check Valve Backflow Preventer shall be ASSE® Listed 1024. The main body shall be cast bronze (ASTM B 584), the check assemblies shall be NORYL ® (1/4"-1/2") or DELRIN ® (3/4"-1"). The seal ring and o-rings shall be Buna Nitrile. The Dual Check Valve shall be a WILKINS Model 700.